

standard™ F2400

Diagnosis can be performed anytime.

- Fluorescent immunoassay system
- · 24 tests at once
- Optimized performance with fluorescent technology
- Ready-to-use reagents





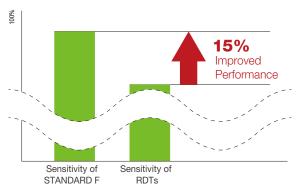
www.oxfordbiosystems.com

STANDARDTM

Higher sensitivity through fluorescent readout

STANDARD F is a Fluorescent immunoassay system that uses fluorescent bead as a detector. Higher sensitivity than the existing RDTs could be provided through advanced fluorescent detection with an UV LED energy source.

≥ 15% improved sensitivity than RDTs — Influenza



552 samples(53 positive, 499 negative) in a single-center prospective study conducted in Malaysia. Discrepant results resolved by RT-qPCR

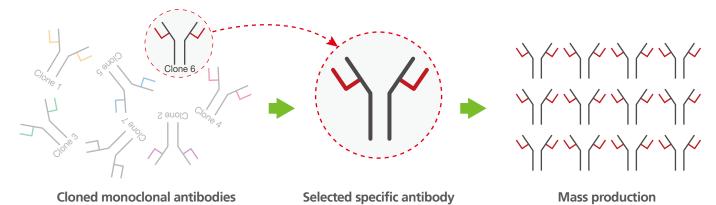
3 ■ 8 times lower LOD than RDTs

Influenza A	STANDARD F		RDTs
dilution ratio	COI	Result	Result
2-1	25.4	+	+
2-2	11.6	+	+
2-3	6	+	-
2-4	2.3	+	-
2-5	1.2	+	-
2-6	0.7	-	-

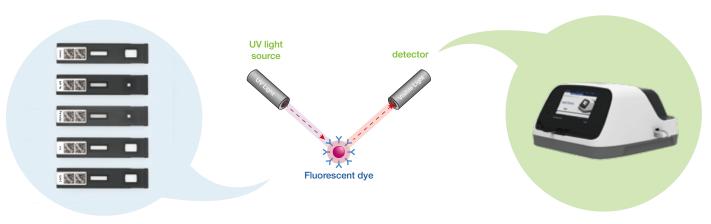
Influenza B	STANDARD F		RDTs
dilution ratio	COI	Result	Result
2-1	17.9	+	+
2-2	14.1	+	+
2-3	8.5	+	-
2-4	4.2	+	-
2-5	2.2	+	-
2-6	1.0	+	-
2-7	0.5	-	-

Reference: Internal evaluation

Our core technology is to select the most specific antibody and apply the mass production of the optimal antibodies. This core technology allows to improve not only sensitivity but also specificity of our STANDARD F.



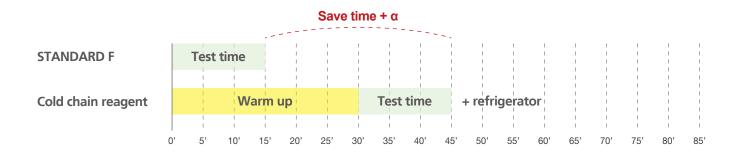
SD BIOSENSOR has well established infrastructures to develop raw materials as well as design medical equipment that detects raw materials precisely. Our researchers and engineers, who know well about the characteristics of our raw materials and equipment, maximize its synergy to produce the best quality products. SD BIOSENSOR's fully automated manufacturing systems are satisfied with MDSAP(ISO 13485:2003) and KGMP.



Easy to Use

Fast and convenient diagnosis with flexible STANDARD F2400 system

Room temperature storage: No need to preheat the regents. The moment you need it, test it right away!



Individual pack: Efficient use of reagents as individual packaging





₽Random access

Once a test device is inserted, the test is automatically performed according to the protocols of each parameter through 2D barcode technology.

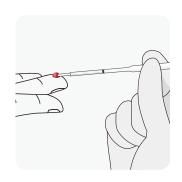


₽ Continual access

Regardless of the test, continuous test can be performed and the capacity of the test is up to 70 tests per hour.

▶Small sample volume

Capillary whole blood capable



over 50 parameters are available

LIS/HIS connectivity

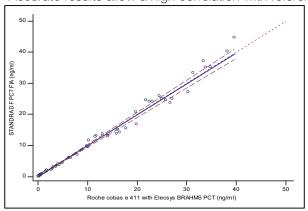
Direct and immediate test result analysis through the own interface

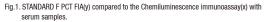


Over 50 quantitative and qualitative tests are available with a single F2400 analyzer

Quantitative parameter

Accurate results allow a high correlation with reference method results within CV 10%





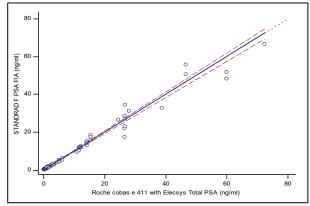



Fig.2. STANDARD F PSA FIA(y) compared to the Chemiluminescence immunoassay(x) with serum samples

Qualitative parameter

Objective COI(Cut off index) figures provide semi-quantitative result



■ Various parameters could be analyzed within 3-15minuts without sample pre-treatment.

Quantitative parameters Qualitative parameters Cardiovascular Respiratory Vector-borne Hormone Tnl FlA β -hCG FIA Influenza A&B FIA Dengue NS1 CK-MB FIA • LH FIA • RSV Ag FIA • Dengue IgM/IgG • hs-CRP FIA TSH FIA • Legionella Ag FIA • Chikungunya IgM/IgG • D-dimer FIA • S. pneumoniae Ag FIA Zika Ag Strep A FIA Zika IgM **Diabetes Monitoring** Inflammation PCT FIA • HbA1c **Blood-borne** Gastrointestinal • PCT FIA (Serum) • U-Albumin FIA HCV Ab FIA Rotavirus Ag CRP Rota/Adeno Ag

Tumor

PSA FIA

SD BIOSENSOR

Head Office C-4&5Floor, 16, Deogyeong-daero 1556beon-qil, Yeongtong-qu, Suwon-si, Gyeongqi-do, 16690, REPUBLIC OF KOREA 74, Osongsaengmyeong 4-ro, Osong-eup, Heungdeok-gu, Cheongju-si, Chungcheongbukdo, 28161, REPUBLIC OF KOREA **Factory**